

Partnership for the Advancement of New Americans



OUR MISSION

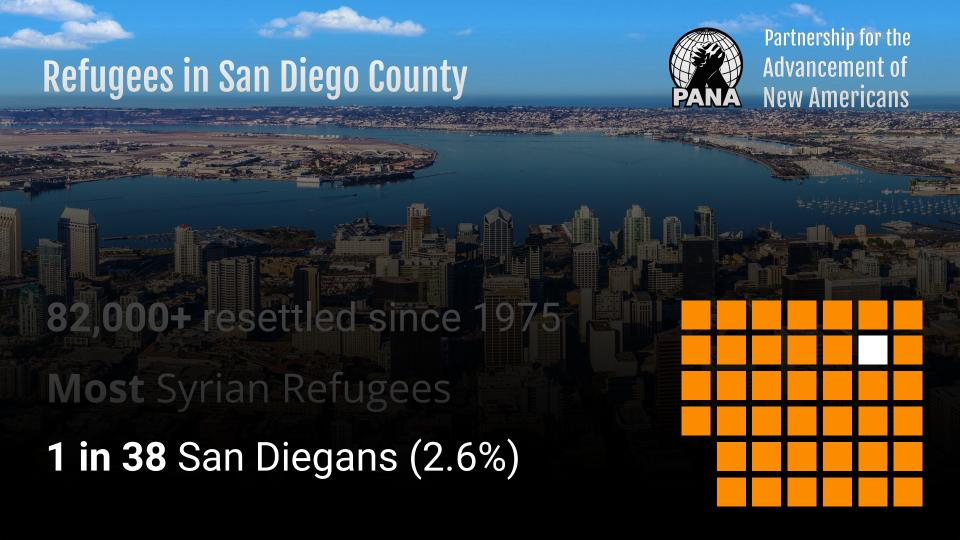
We fight to advance the full economic, social, & civic inclusion of refugees in the San Diego region, throughout California, and across the country.











Who We Serve



AMEMSA Community:

- Arab
- Middle Eastern
- Muslim
- South Asian
- African immigrant & diasporic

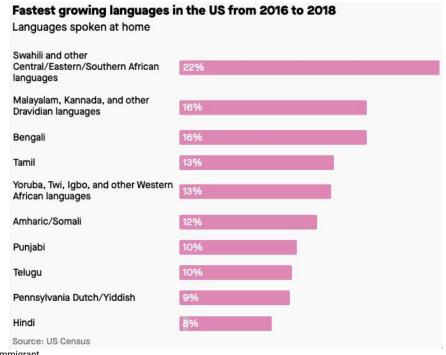
At PANA the most common languages we serve include Somali, Swahili, Oromo, Amharic, Tigrinya, Arabic, and Farsi.

Who are we?



Nationally:

- 43 million or 13% of the United States population is foreign born and 8% are Black immigrants¹
- Black immigrants come from over 100 countries²
- In 2019 out of 30,000 refugees³:
 - 12,958 or 43% were from the Democratic Republic of the Congo³
 - 1,757 were from Eritrea³
 - 382 were from Sudan¹³



¹ Manuel Pastor, Rhonda Ortiz, and Magaly N. López, "Immigrant Lives, American Futures: Linking Asset Building and Immigrant Integration," *USC Dornsife Center for the Study of Immigrant Integration,* May 2018.

Graph: Chidinma Irene Nwoye, "African languages are the fastest growing in the United Integration," *USC Dornsife Center for the Study of Immigrant Integration,* May 2018.

² Alejandro Sanchez-Lopez, et al. "The State of Black Immigrants in California," *Black Alliance for Just Immigration*, 2018. ³ Abby Budiman,"Key findings about U.S. immigrants," *Pew Research Center*, August 20, 2020.

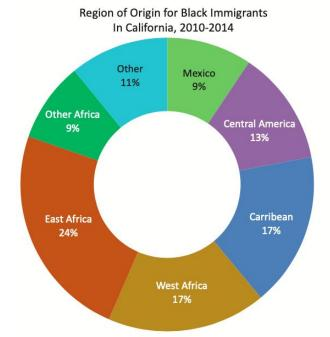
States," Quartz Africa, October 7, 2019, https://gz.com/africa/1723269/african-languages-are-fastest-growing-in-the-united-states/

Who are we?



In California:

- Since 2002, California has resettled the most refugees, about 108,600¹, and is home to almost 11 million immigrants²
- As of 2019, 178,000 Black immigrants reside in California³
- There are over 60 languages spoken at home by Black immigrants in California ³
- Amhraic is the most spoken language by Black immigrants in California followed by Kru, French, Swahili, Somali, French Creolo, and Arabic³



³ Alejandro Sanchez-Lopez, et al. "The State of Black Immigrants in California," Black Alliance for Just Immigration, 2018.

Graph: Alejandro Sanchez-Lopez, et al. "The State of Black Immigrants in California," *Black Alliance for Just Immigration*, 2018.

¹Hans Johnson and Sergio Sancehz, "Just the Facts: Immigrants in California," *Public Policy Institute of California*, May 2019, https://www.ppic.org/publication/immigrants-in-california/.

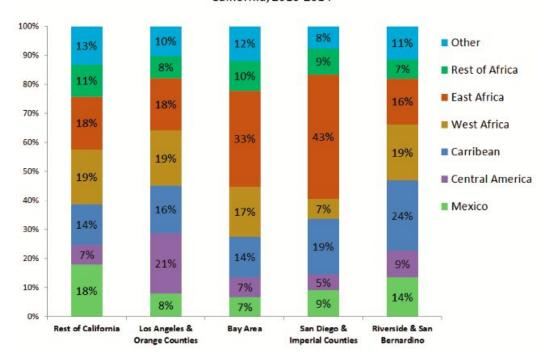
² Jens Manuel Krogstad, "Key facts about refugees to the U.S.," *Pew Research Center*, October 7, 2019, https://www.pewresearch.org/fact-tank/2019/10/07/key-facts-about-refugees-to-the-u-s/.

Where we are in California?



- San Diego and Imperial Counties have the highest immigrant share of its Black population, with nearly 9% of all Black San Diegans being immigrants¹
- 33% of Black immigrants are East African in the Bay Area¹
- 43% of Black immigrants are East African in San Diego¹

Place of Origin for Black Immigrants by Region, California, 2010-2014



¹Alejandro Sanchez-Lopez, et al. "The State of Black Immigrants in California," *Black Alliance for Just Immigration*, 2018.

African Culture & Diversity



- 54 countries in the continent of Africa, with Black immigrants coming for over 100 countries across the world¹
- More than 2,000 languages across the continent of Africa²
- Our communities are rooted in oral traditions
- Trust is established by community leaders who are cognizant of the diversity and politics of the region





Alejandro Sanchez-Lopez, et al. "The State of Black Immigrants in California," Black Alliance for Just Immigration, 2018.
 Claire Felter. "Why does Africa have so many languages?," The Christian Scientsit Monitor, April 15, 2015

Who is the East African community?



East Africa is made up of 20 countries: Ethiopia, Tanzania, Kenya, Uganda, Mozambique, Madagascar, Malawi, Zambia, Somalia, Zimbabwe, South Sudan, Rwanda, Burundi, Eritrea, Mauritius, Djibouti



Who is the African Community in San Diego?



- In San Diego County, we have a large population of immigrants and refugees from Somalia, Ethiopia, Eritrea, Sudan, South Sudan, Kenya, the Democratic Republic of the Congo, and Haiti.
- The languages these communities speak are Somali, Swahili, Oromo, Amharic, Tigrinya, Nuer, Haitian Creole.



Images from PANA's Human Rights Day of Action

San Diego African immigrant & refugee population at a glance



According to the 2018 US Census Bureau American Community Survey in San Diego County:

Amharic, Somali or other Afro
 Asiatic languages: 17,898¹

o Haitian: 828¹

Arabic: 26,129¹





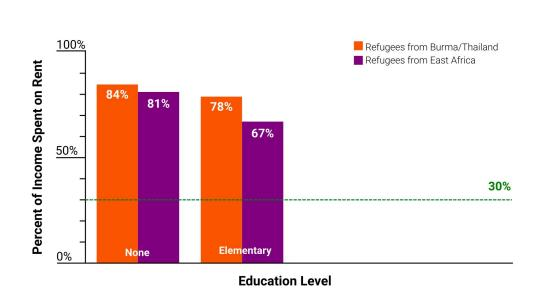
Images from PANA's Census outreach events

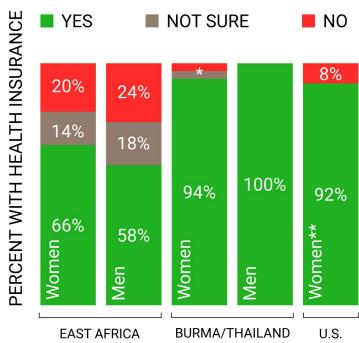
¹"San Diego County, CA," Data USA, 2019, https://datausa.io/profile/geo/san-diego-county-ca.

What is the East African community facing?



Partnership for the Advancement of New Americans





^{*}Among women from Burma/Thailand 3% reported "No" and 3% "Not sure"

^{**}An insufficient number of U.S. born men responded to this guestion

Our CIVIC & COMMUNITY ENGAGEMENT

- This past year, PANA launched the Refugee & Immigrant Census Hub with 15 partners we were able to translate Census materials including but not limited to Somali, Swahili, Nuer, Haitian Creole, Amharic, Tigrinya, Arabic, Kurdish, Dari, Farsi, Pashto, Karen, Kareni, and Burmese.
 - Collectively we had 23,055 conversations with HTC communities in San Diego and provided direct support to 13,350 community members in filling out the census through our phone banks in the education, motivation and NRFU periods.





Local Win



Language needs of the African immigrant & refugee community have always been overlooked. PANA & ACLU has been successful in advocating for Somali tele-interpretation at all Super-Poll locations in San Diego. With over 178,000 Black immigrants in California we hope to see this at the statewide level.¹

"Democracy works when we all participate."

¹ Alejandro Sanchez-Lopez, et al. "The State of Black Immigrants in California," Black Alliance for Just Immigration, 2018.



- Based on the updated Voting Rights Act threshold, state and local redistricting commissions should offer interpretation at redistricting meetings, depending on the languages spoken in that district. State and local commissions should also offer targeted in-language workshops depending on the needs of that particular district.
- It is also important to recognize literacy levels, so creating videos and other more accessible content is helpful for our communities.







- Trusted messengers
 - Partner with Community
 Ethnic-Based Organizations
 to conduct outreach efforts
 to educate HTC communities
 regarding the redistricting
 process.





- Expand the window for public comment to allow for translation.
 - Meaning the meeting items are translated from English into preferred language, then written public comment is translated from the prefered language back into English by translators to be presented to the CRC.





 Advance public notice and outreach materials should be accessible and in multiple languages.











- Live captioning in multiple languages
- Video transcripts in-language
- Trusted messengers
- Expand the window for public comment to allow for translation
- Advance public notice and outreach materials should be in multiple languages
 - Ex. san diego city redistricting, website is difficult to navigate/ not enough time/